DATASHEET



5 GHz airMAX $^{\! \circ}$ ac Bridge with RF Isolated Reflector

Models: PBE-5AC-300-ISO, PBE-5AC-400-ISO, PBE-5AC-500-ISO

Uniform Beamwidth Maximizes Noise Immunity

Integrated Isolator Design Improves RF Isolation

High-Speed Processor for Superior Performance



Overview

Ubiquiti Networks launches the PowerBeam® ac ISO, an airMAX ac Bridge that is ideal for deployments requiring maximum performance and RF isolation.

Improved Noise Immunity

The PowerBeam ac ISO directs RF energy in a tighter beamwidth, and its integrated isolator design improves RF isolation to spatially filter out interference. With its combination of focused beam directivity and RF isolation, the PowerBeam ac ISO blocks noise to improve noise immunity. This is especially important in an area crowded with other RF signals of the same or similar frequency.

Integrated Radio Design

Ubiquiti's InnerFeed® technology integrates the radio into the feedhorn of an antenna, so there is no need for a cable. This improves performance because it eliminates cable losses.

Software

airOS°7

Sporting an all-new design for improved usability, airOS® v7 is the revolutionary operating system for Ubiquiti® airMAX ac products.

Powerful Wireless Features

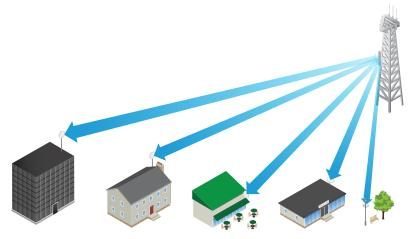
- airMAX ac Protocol Support
- Long-Range Point-to-Point (PtP) Link Mode
- Selectable Channel Width
 - PtP: 10/20/30/40/50/60/80 MHz
 - PtMP: 10/20/30/40 MHz
- Automatic Channel Selection
- Transmit Power Control: Automatic/Manual
- Automatic Distance Selection (ACK Timing)
- Strongest WPA2 Security

Usability Enhancements

- Dynamic Configuration Changes
- · Instant Input Validation
- HTML5 Technology
- · Optimization for Mobile Devices
- · Detailed Device Statistics
- Comprehensive Array of Diagnostic Tools, including Ethernet Cabling Test, RF Diagnostics, and airView® Spectrum Analyzer

Application Examples

PtMP Client Links



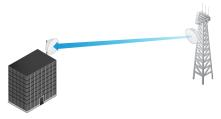
The PowerBeam ac ISO used as a CPE device for each client in an airMAX PtMP network.

Wireless Client

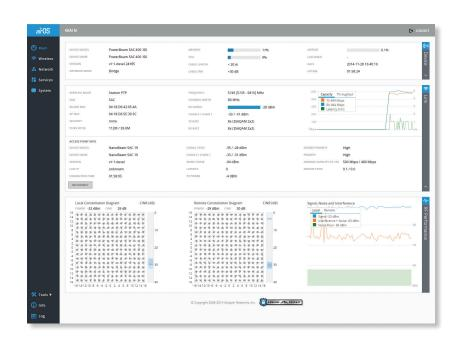




PtP Link



Use a PowerBeam ac ISO on each side of a PtP link.



Advanced RF Analytics

airMAX ac devices feature a multi-radio architecture to power a revolutionary RF analytics engine.

An independent processor on the PCBA powers a second, dedicated radio, which persistently analyzes the full 5 GHz spectrum and every received symbol to provide you with the most advanced RF analytics in the industry.

Data from the spectrum analysis and RF performance monitoring is displayed on the *Main* tab and airView Spectrum Analyzer of airOS V7.

Real-Time Reporting

The *Main* tab displays the following RF information:

- Persistent RF Error Vector Magnitude (EVM) constellation diagrams
- Carrier to Interference-plus-Noise Ratio (CINR) histograms
- Signal-to-Noise Ratio (SNR) time series plots

Spectral Analysis

airView allows you to identify noise signatures and plan your networks to minimize noise interference. airView performs the following functions:

- Constantly monitors environmental noise
- Collects energy data points in real-time spectral views
- Helps optimize channel selection, network design, and wireless performance

airView runs in the background without disabling the wireless link, so there is no disruption to the network.

In airView, there are three spectral views, each of which represents different data.

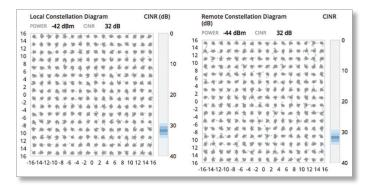
- Waterfall Aggregate energy collected for each frequency
- Waveform Aggregate energy collected
- Ambient Noise Level Background noise energy shown as a function of frequency

Available with a firmware upgrade to airOS v7.1, airView provides powerful spectrum analyzer functionality, eliminating the need to rent or purchase additional equipment for conducting site surveys.

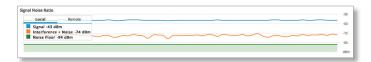
Multi-Radio Architecture



Constellation Diagrams and CINR Histograms



SNR Time Series Plots



Dedicated Spectral Analysis



Technology

airMAX ac

Unlike standard Wi-Fi protocol, Ubiquiti's Time Division Multiple Access (TDMA) airMAX protocol allows each client to send and receive data using pre-designated time slots scheduled by an intelligent AP controller.

This time slot method eliminates hidden node collisions and maximizes airtime efficiency, so airMAX technology provides performance improvements in latency, noise immunity, scalability, and throughput compared to other outdoor systems in its class.

Intelligent QoS Priority assigned to voice/video for seamless streaming.

Scalability High capacity and scalability.

Long Distance Capable of high-speed, carrier-class links.

Superior Performance

The next-generation airMAX ac technology boosts the advantages of our proprietary TDMA protocol.

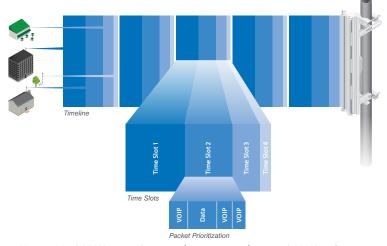
Ubiquiti's airMAX engine with custom IC dramatically improves TDMA latency and network scalability. The custom silicon provides hardware acceleration capabilities to the airMAX scheduler, to support the high data rates and dense modulation used in airMAX ac technology.

Throughput Breakthrough

airMAX ac supports high data rates, which require dense modulation: 256QAM – a significant increase from 64QAM, which is used in airMAX.

With their use of proprietary airMAX ac technology, airMAX ac products supports up to 450+ Mbps real TCP/IP throughput – up to triple the throughput of standard airMAX products.

airMAX ac TDMA Technology

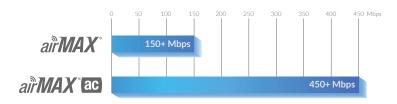


Up to 100 airMAX ac stations can be connected to an airMAX ac Sector; four airMAX ac stations are shown to illustrate the general concept.

airMAX Network Scalability



Superior Throughput Performance



Model Comparison

	PBE-5AC-300-ISO	PBE-5AC-400-ISO	PBE-5AC-500-ISO
Frequency Band	5 GHz	5 GHz	5 GHz
Antenna Gain	22 dBi	25 dBi	27 dBi
Dish Reflector	300 mm	400 mm	500 mm

Hardware Overview

Breakthrough RF Isolation

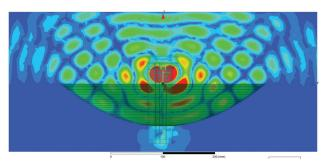
The integrated isolator design spatially filters out interference, so the PowerBeam ac ISO delivers improved noise immunity in co-location deployments.

Compare the two near-field plots below, and note the superior performance of the integrated RF isolator.

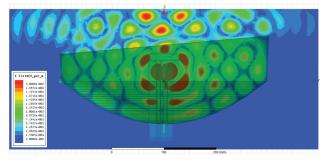
Both near-field plots are displayed in watts and use a linear scale. The strength of the electromagnetic field is color-coded:

Red: Highest strengthGreen: Medium strengthIndigo: Lowest strength

Without Integrated RF Isolator



With Integrated RF Isolator




Innovative Mechanical Design

- Metal-plated interior of rear housing Enhances RF shielding.
- Built-in mechanical tilt The mounting bracket offers $\pm 20^{\circ}$ of tilt.
- Convenient pole-mounting Only a single wrench is needed to mount the PowerBeam ac ISO on a pole.

Industrial-Strength Construction

- Fasteners GEOMET-coated for improved corrosion resistance when compared with zinc-plated fasteners.
- **Dish and brackets** Made of galvanized steel that is powder-coated for superior corrosion resistance.
- Protective radome Shields the radio from nature's harshest elements.



RF Isolator Integrated into Reflector

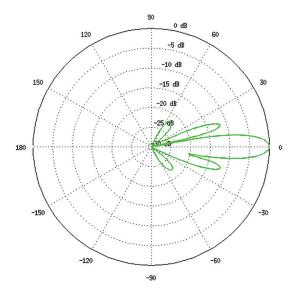
Specifications

PBE-5AC-300-ISO				
Dimensions	364 x 364 x 276 mm (14.33 x 14.33 x 10.87")			
Weight	2.55 kg (5.62 lb)			
Power Supply	24V, 0.5A Gigabit PoE			
Power Method	Passive PoE (Pairs 4, 5+; 7, 8 Return)			
Supported Voltage Range	20-26VDC			
Max. Power Consumption	5.5W			
Operating Frequency Worldwide USA: U-NII-1 USA: U-NII-2A USA: U-NII-2C USA: U-NII-3	5150 - 5875 MHz 5150 - 5250 MHz* 5250 - 5350 MHz* 5470 - 5725 MHz* 5725 - 5850 MHz*			
Gain	22 dBi			
Networking Interface	(1) 10/100/1000 Ethernet Port			
Processor Specs	Atheros MIPS 74Kc, 560 MHz			
Memory	64 MB DDR2, 16 MB Flash			
LEDs	(1) Power, (1) LAN, (4) WLAN			
Signal Strength LEDs	Software-Adjustable to Correspond to Custom RSSI Levels			
Channel Sizes PtP Mode PtMP Mode	10/20/30/40/50/60/80 MHz 10/20/30/40 MHz			
Max. VSWR	1.5:1			
Built-In Mechanical Downtilt	± 20°			
Polarization	Dual Linear			
Enclosure	Outdoor UV Stabilized Plastic			
Mounting	Pole-Mount Kit Included			
Wind Loading	300 N @ 200 km/h (67.44 lbf @ 125 mph)			
Wind Survivability	200 km/h (125 mph)			
ESD/EMP Protection	Air: ± 24 kV, Contact: ± 24 kV			
Operating Temperature	-40 to 70° C (-40 to 158° F)			
Operating Humidity	5 to 95% Noncondensing			
Wireless Approvals	FCC, IC, CE			
RoHS Compliance	Yes			
Salt Fog Test	IEC 68-2-11 (ASTM B117), Equivalent: MIL-STD-810 G Method 509.5			
Vibration Test	IEC 68-2-6			
Temperature Shock Test	IEC 68-2-14			
UV Test	IEC 68-2-5 at 40° C (104° F), Equivalent: ETS 300 019-1-4			
Wind-Driven Rain Test	ETS 300 019-1-4, Equivalent: MIL-STD-810 G Method 506.5			

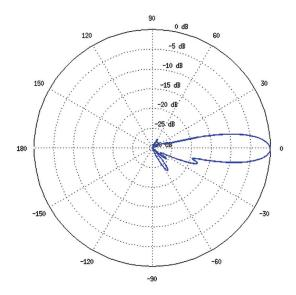
PBE-5AC-300-ISO Output Power: 25 dBm							
TX Power Specifications				RX Power Specifications			
Modulation	Data Rate	Avg. TX	Tolerance	Modulation	Data Rate	Sensitivity	Tolerance
	1x BPSK (½)	25 dBm	± 2 dB	airMAX ac	1x BPSK (½)	-96 dBm Min.	± 2 dB
	2x QPSK (1/2)	25 dBm	± 2 dB		2x QPSK (1/2)	-95 dBm	± 2 dB
	2x QPSK (¾)	25 dBm	± 2 dB		2x QPSK (¾)	-92 dBm	± 2 dB
ac	4x 16QAM (1/2)	25 dBm	± 2 dB		4x 16QAM (1/2)	-90 dBm	± 2 dB
	4x 16QAM (3/4)	25 dBm	± 2 dB		4x 16QAM (3/4)	-86 dBm	± 2 dB
airMAX	6x 64QAM (¾)	25 dBm	± 2 dB		6x 64QAM (¾)	-83 dBm	± 2 dB
<u>.e</u>	6x 64QAM (3/4)	24 dBm	± 2 dB		6x 64QAM (3/4)	-77 dBm	± 2 dB
	6x 64QAM (5%)	23 dBm	± 2 dB		6x 64QAM (5%)	-74 dBm	± 2 dB
	8x 256QAM (3/4)	21 dBm	± 2 dB		8x 256QAM (3/4)	-69 dBm	± 2 dB
	8x 256QAM (%)	21 dBm	± 2 dB		8x 256QAM (%)	-65 dBm	± 2 dB

^{*} Some frequencies may require activation; visit: https://www.ubnt.com/fcclabelrequest/

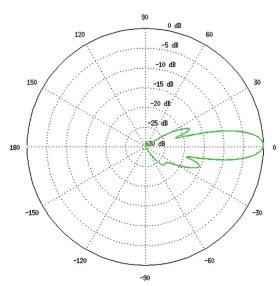
Vertical Azimuth



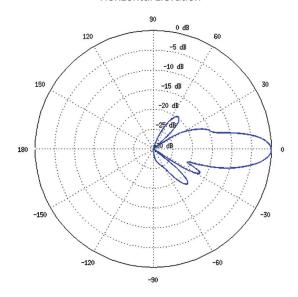
Vertical Elevation



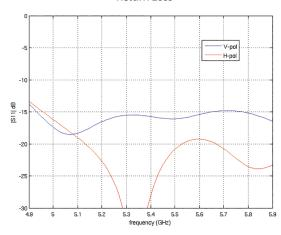
Horizontal Azimuth



Horizontal Elevation



Return Loss





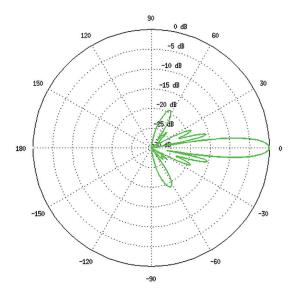
Specifications

PBE-5AC-400-ISO				
Dimensions	459 x 459 x 261 mm (18.07 x 18.07 x 10.28")			
Weight	3.22 kg (7.10 lb)			
Power Supply	24V, 0.5A Gigabit PoE			
Power Method	Passive PoE (Pairs 4, 5+; 7, 8 Return)			
Supported Voltage Range	20-26VDC			
Max. Power Consumption	8.5W			
Operating Frequency Worldwide USA: U-NII-1 USA: U-NII-2A USA: U-NII-2C USA: U-NII-3	5150 - 5875 MHz 5150 - 5250 MHz* 5250 - 5350 MHz* 5470 - 5725 MHz* 5725 - 5850 MHz*			
Gain	25 dBi			
Networking Interface	(1) 10/100/1000 Ethernet Port			
Processor Specs	Atheros MIPS 74Kc, 560 MHz			
Memory	64 MB DDR2, 16 MB Flash			
LEDs	(1) Power, (1) LAN, (4) WLAN			
Signal Strength LEDs	Software-Adjustable to Correspond to Custom RSSI Levels			
Channel Sizes PtP Mode PtMP Mode	10/20/30/40/50/60/80 MHz 10/20/30/40 MHz			
Max. VSWR	1.5:1			
Built-In Mechanical Downtilt	± 20°			
Polarization	Dual Linear			
Enclosure	Outdoor UV Stabilized Plastic			
Mounting	Pole-Mount Kit Included			
Wind Loading	559 N @ 200 km/h (125.7 lbf @ 125 mph)			
Wind Survivability	200 km/h (125 mph)			
ESD/EMP Protection	Air: ± 24 kV, Contact: ± 24 kV			
Operating Temperature	-40 to 70° C (-40 to 158° F)			
Operating Humidity	5 to 95% Noncondensing			
Wireless Approvals	FCC, IC, CE			
RoHS Compliance	Yes			
Salt Fog Test	IEC 68-2-11 (ASTM B117), Equivalent: MIL-STD-810 G Method 509.5			
Vibration Test	IEC 68-2-6			
Temperature Shock Test	IEC 68-2-14			
UV Test	IEC 68-2-5 at 40° C (104° F), Equivalent: ETS 300 019-1-4			
Wind-Driven Rain Test	ETS 300 019-1-4, Equivalent: MIL-STD-810 G Method 506.5			

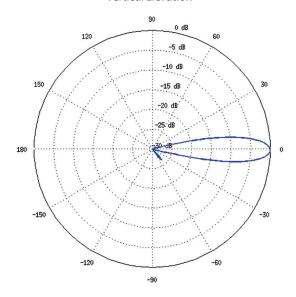
PBE-5AC-400-ISO Output Power: 25 dBm							
TX Power Specifications				RX Power Specifications			
Modulation	Data Rate	Avg. TX	Tolerance	Modulation	Data Rate	Sensitivity	Tolerance
	1x BPSK (½)	25 dBm	± 2 dB	airMAX ac	1x BPSK (½)	-96 dBm Min.	± 2 dB
	2x QPSK (1/2)	25 dBm	± 2 dB		2x QPSK (1/2)	-95 dBm	± 2 dB
	2x QPSK (¾)	25 dBm	± 2 dB		2x QPSK (¾)	-92 dBm	± 2 dB
ас	4x 16QAM (½)	25 dBm	± 2 dB		4x 16QAM (½)	-90 dBm	± 2 dB
	4x 16QAM (¾)	25 dBm	± 2 dB		4x 16QAM (¾)	-86 dBm	± 2 dB
airMAX	6x 64QAM (² / ₃)	25 dBm	± 2 dB		6x 64QAM (3/3)	-83 dBm	± 2 dB
<u>a</u> :	6x 64QAM (¾)	24 dBm	± 2 dB		6x 64QAM (3/4)	-77 dBm	± 2 dB
	6x 64QAM (5%)	23 dBm	± 2 dB		6x 64QAM (5%)	-74 dBm	± 2 dB
	8x 256QAM (3/4)	21 dBm	± 2 dB		8x 256QAM (3/4)	-69 dBm	± 2 dB
	8x 256QAM (%)	21 dBm	± 2 dB		8x 256QAM (%)	-65 dBm	± 2 dB

^{*} Some frequencies may require activation; visit: https://www.ubnt.com/fcclabelrequest/

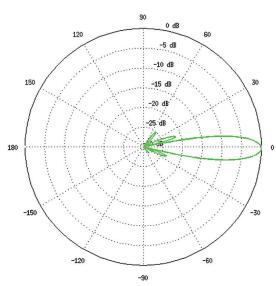
Vertical Azimuth



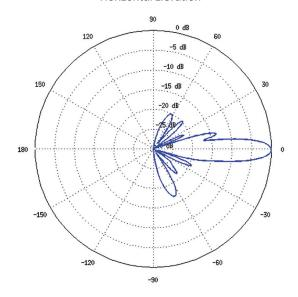
Vertical Elevation



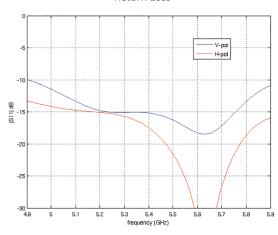
Horizontal Azimuth



Horizontal Elevation



Return Loss



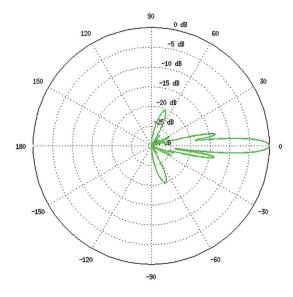


Specifications

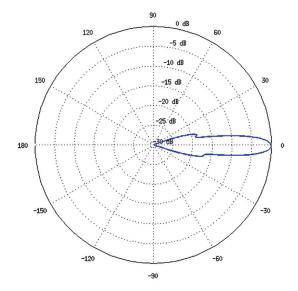
PBE-5AC-500-ISO				
Dimensions	564 x 564 x 308 mm (22.20 x 22.20 x 12.13")			
Weight	5.2 kg (11.5 lb)			
Power Supply	24V, 0.5A Gigabit PoE			
Power Method	Passive PoE (Pairs 4, 5+; 7, 8 Return)			
Supported Voltage Range	20-26VDC			
Max. Power Consumption	W8			
Operating Frequency Worldwide USA: U-NII-1 USA: U-NII-2A USA: U-NII-2C USA: U-NII-3	5150 - 5875 MHz 5150 - 5250 MHz* 5250 - 5350 MHz* 5470 - 5725 MHz* 5725 - 5850 MHz*			
Gain	27 dBi			
Networking Interface	(1) 10/100/1000 Ethernet Port			
Processor Specs	Atheros MIPS 74Kc, 720 MHz			
Memory	128 MB DDR2, 16 MB Flash			
LEDs	(1) Power, (1) LAN, (4) WLAN			
Signal Strength LEDs	Software-Adjustable to Correspond to Custom RSSI Levels			
Channel Sizes PtP Mode PtMP Mode	10/20/30/40/50/60/80 MHz 10/20/30/40 MHz			
Max. VSWR	1.5:1			
Built-In Mechanical Downtilt	± 20°			
Polarization	Dual Linear			
Enclosure	Outdoor UV Stabilized Plastic			
Mounting	Pole-Mount Kit Included			
Wind Loading	984 N @ 200 km/h (221.2 lbf @ 125 mph)			
Wind Survivability	200 km/h (125 mph)			
ESD/EMP Protection	Air: ± 24 kV, Contact: ± 24 kV			
Operating Temperature	-40 to 70° C (-40 to 158° F)			
Operating Humidity	5 to 95% Noncondensing			
Wireless Approvals	FCC, IC, CE			
RoHS Compliance	Yes			
Salt Fog Test	IEC 68-2-11 (ASTM B117), Equivalent: MIL-STD-810 G Method 509.5			
Vibration Test	IEC 68-2-6			
Temperature Shock Test	IEC 68-2-14			
UV Test	IEC 68-2-5 at 40° C (104° F), Equivalent: ETS 300 019-1-4			
Wind-Driven Rain Test	ETS 300 019-1-4, Equivalent: MIL-STD-810 G Method 506.5			

PBE-5AC-500-ISO Output Power: 22 dBm							
TX Power Specifications				RX Power Specifications			
Modulation	Data Rate	Avg. TX	Tolerance	Modulation	Data Rate	Sensitivity	Tolerance
	1x BPSK (½)	22 dBm	± 2 dB	airMAX ac	1x BPSK (½)	-96 dBm	± 2 dB
	2x QPSK (1/2)	22 dBm	± 2 dB		2x QPSK (1/2)	-95 dBm	± 2 dB
	2x QPSK (¾)	22 dBm	± 2 dB		2x QPSK (3/4)	-92 dBm	± 2 dB
ac	4x 16QAM (1/2)	22 dBm	± 2 dB		4x 16QAM (½)	-90 dBm	± 2 dB
	4x 16QAM (3/4)	22 dBm	± 2 dB		4x 16QAM (¾)	-86 dBm	± 2 dB
airMAX	6x 64QAM (¾)	22 dBm	± 2 dB		6x 64QAM (¾)	-83 dBm	± 2 dB
<u>.e</u>	6x 64QAM (3/4)	21 dBm	± 2 dB		6x 64QAM (3/4)	-77 dBm	± 2 dB
	6x 64QAM (5%)	20 dBm	± 2 dB		6x 64QAM (%)	-74 dBm	± 2 dB
	8x 256QAM (3/4)	18 dBm	± 2 dB		8x 256QAM (3/4)	-69 dBm	± 2 dB
	8x 256QAM (%)	18 dBm	± 2 dB		8x 256QAM (%)	-65 dBm	± 2 dB

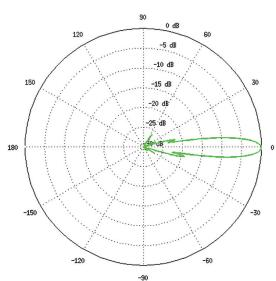
Vertical Azimuth



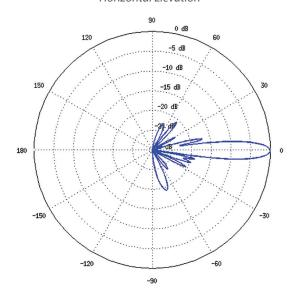
Vertical Elevation



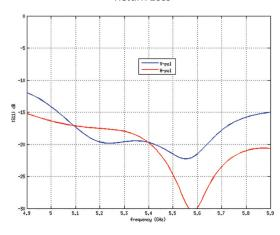
Horizontal Azimuth



Horizontal Elevation



Return Loss





Specifications are subject to change. Ubiquiti products are sold with a limited warranty described at: www.ubnt.com/support/warranty @2015 Ubiquiti Networks, Inc. All rights reserved. Ubiquiti, Ubiquiti Networks, the Ubiquiti U logo, the Ubiquiti beam logo, airMAX, airOS, airView, InnerFeed, and PowerBeam are trademarks or registered trademarks of Ubiquiti Networks, Inc. in the United States and in other countries. All other trademarks are the property of their respective owners.

