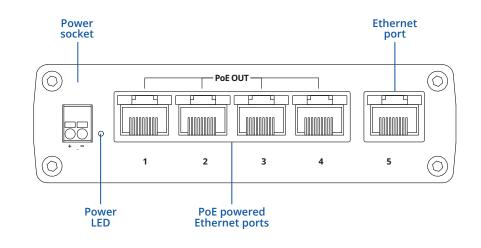




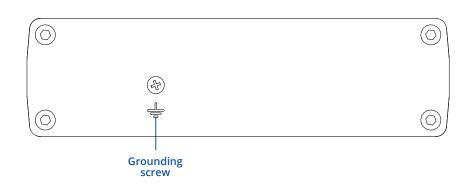


# HARDWARE

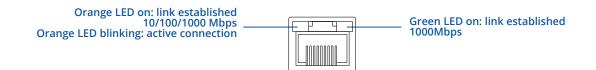
### **FRONT VIEW**



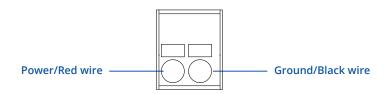
### **BACK VIEW**



#### **RJ45 LED MEANING**



### **POWER SOCKET PINOUT**





# **FEATURES**

### ETHERNET

LAN

5 x RJ45 ports, 10/100/1000 Mbps, compliance with IEEE 802.3, IEEE 802.3u, 802.3az standards, supports auto MDI/MDIX crossover

### PoE OUT

PoE ports	Port 1 - 4
PoE standards	802.3af and 802.3at
PoE Max Power per Port (at PSE)	30 W
Total PoE Power Budget (at PSE)	60 W
Maximum Ethernet cable length	100 m

#### PERFORMANCE SPECIFICATIONS

Bandwidth (Non-blocking)	10 Gbps
Packet buffer	128 KB
MAC address table size	2K entries
Jumbo frame support	9216 bytes
POWER	
Connector	2-pin industrial DC power socket
Input voltage range	9 - 30 VDC
Input voltage range for PoE	9 - 30 VDC
Power consumption	Idle: 0.8 W / Max: 2.2 W / PoE Max: 106 W

### PHYSICAL INTERFACES (PORTS, LEDS, ANTENNAS, BUTTONS, SIM)

Ethernet	5 x RJ45 ports, 10/100/1000 Mbps	
Status LEDs	1 x Power LED, 10 x ETHERNET status LED's	
Power	1 x 2-pin industrial DC power socket	
Grounding	1 x Grounding screw	
PHYSICAL SPECIFICATION	N	
Casing material	Aluminum housing	
Dimensions (W x H x D)	115 x 32 x 95 mm	
Weight	354 g	

## Mounting options DIN rail or wall mounting (additional kit needed), flat surface placement

### OPERATING ENVIRONMENT

Operating temperature	-40 °C to +75 °C
Operating humidity	10 % to 90 % non-condensing
Ingress Protection Rating	IP30

#### **CERTIFICATION & APPROVALS**

Regulatory	CE, REACH, ROHS, WEEE
	TSW101 CE
	TSW101 UKCA
	TSW101 FCC
	TSW101 IC
	TSW101 CB
	TSW101 RCM
	E-Mark
SAFETY	

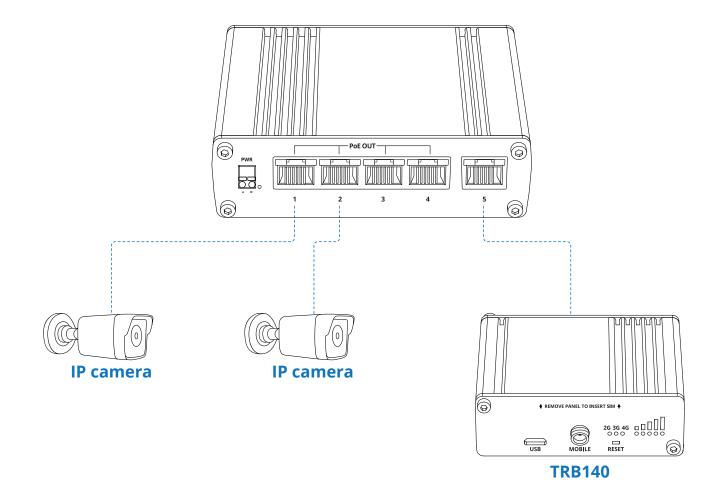
Standards

EN IEC 62368-1:2020+A11:2020



# **HARDWARE INSTALLATION**

- 1. Connect your primary internet router/modem to the fifth Ethernet port of TSW101.
- 2. Connect the end devices you want to power over Ethernet (e.g., an IP camera) through Ethernet ports 1 to 4.
- $\ensuremath{\textbf{3.}}$  Connect the wires to the 2-PIN industrial DC power socket on TSW101.



TECHNICAL INFORMATION

Technical specifications	
Input voltage range 9 – 30 VDC	
Max power consumption no PoE devices connected	<2.2 W
Max PoE power budget at PSE*	60 W
Max Ethernet cable length	100 m

\* Depends on connected power source. (30 W (max.) @ 12 VDC for total PD consumption; 30 W (max.) for each PoE port; 60 W (max.) @ 24 VDC for total PD consumption; 30 W (max.) for each PoE port).



DATASHEET // TSW101

# WHAT'S IN THE BOX?

### **STANDARD PACKAGE CONTAINS**

- TSW101
- QSG (Quick Start Guide)
- Packaging box







# **STANDARD ORDER CODES**

PRODUCT CODE	HS CODE	HTS CODE	PACKAGE CONTAINS	
TSW101 000000	851762	8517.62.00	Standard package	

For more information on all available packaging options - please contact us directly.



# **MOUNTING OPTIONS**

## **DIN RAIL KIT**

Parameter	Value
Mounting standard	35mm DIN Rail
Material	Low carbon steel
Weight	57g
Screws included	Philips Pan Head screw #6-32×3/16, 2pcs
Dimensions	82 mm x 46 mm x 20 mm
RoHS Compliant	V

### **DIN RAIL KIT**

- DIN Rail adapter
- Philips Pan Head screw #6-32×3/16, 2pcs for RUT2xx/RUT9xx



ORDER CODE	PRODUCT CODE	HS CODE	HTS CODE
088-00267	PR5MEC00	73269098	7326.90.98

For more information on all available packaging options - please contact us directly.

## **COMPACT DIN RAIL KIT**

Parameter	Value
Mounting standard	35mm DIN Rail
Material	ABS + PC plastic
Weight	6.5 g
Screws included	Philips Pan Head screw #6-32×3/16, 2pcs
Dimensions	70 mm x 25 mm x 14,5 mm
RoHS Compliant	V

### DIN RAIL KIT

- Compact plastic DIN Rail adapter (70x25x14,5mm)
- Philips Pan Head screw #6-32×3/16, 2pcs



ORDER CODE	PRODUCT CODE	HS CODE	HTS CODE
088-00270	PR5MEC11	73269098	7326.90.98

For more information on all available packaging options - please contact us directly.

## **SURFACE MOUNTING KIT**

Parameter	Value	
Mounting standard	Flat surface mount	
Material	ABS + PC plastic	
Weight	2x5 g	
Screws included	Philips Pan Head screw #6-32×3/16, 2pcs	
Dimensions	25 mm x 48 mm x 7.5 mm	
RoHS Compliant	V	



#### **DIN RAIL KIT**

- Surface mounting kit
- Philips Pan Head screw #6-32×3/16, 2pcs

ORDER CODE	PRODUCT CODE	HS CODE	HTS CODE
088-00281	PR5MEC12	73269098	7326.90.98

For more information on all available packaging options - please contact us directly.



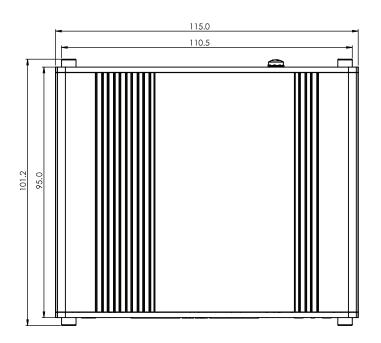
# **TSW101 SPATIAL MEASUREMENTS & WEIGHT**

#### MAIN MEASUREMENTS

Device hereinen				
Device housing:	115 x 32 x 95			
Box:	173 x 71 x 148			

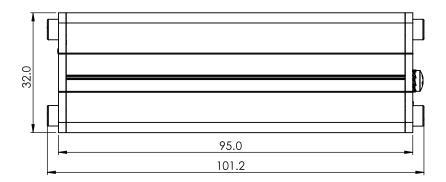
### **TOP VIEW**

The figure below depicts the measurements of TSW101 and its components as seen from the top:



### **RIGHT VIEW**

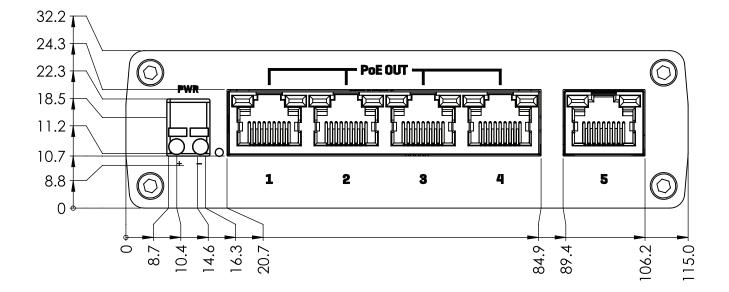
The figure below depicts the measurements of TSW101 and its components as seen from the right side:





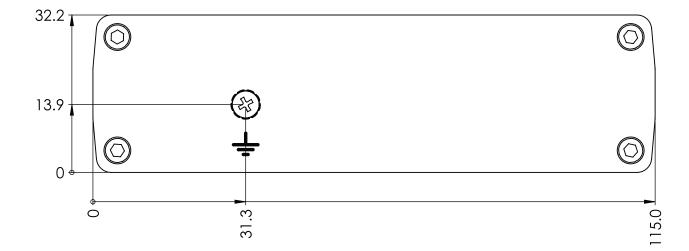
#### FRONT VIEW

The figure below depicts the measurements of TSW101 and its components as seen from the front panel side:



#### **REAR VIEW**

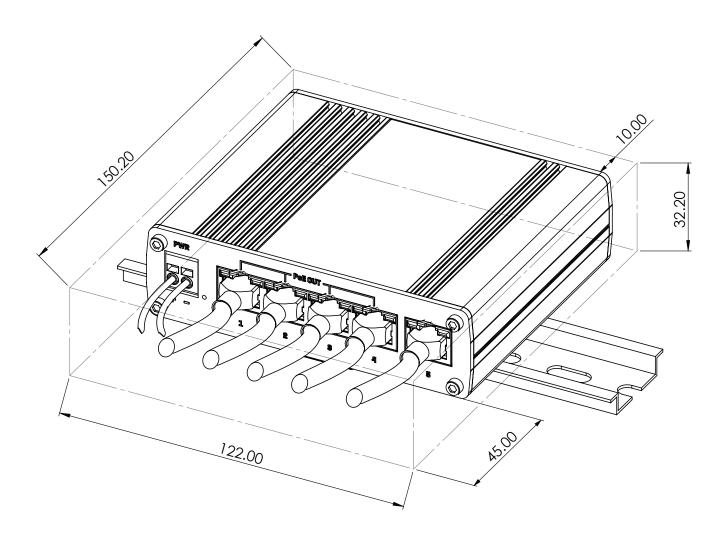
The figure below depicts the measurements of TSW101 and its components as seen from the back panel side:





### MOUNTING SPACE REQUIREMENTS

The figure below depicts an approximation of the device's dimensions when cables and antennas are attached:





### **DIN RAIL**

The scheme below depicts protrusion measurements of an attached DIN Rail:

