

# LiDAR Navigation Robot Vacuum & Mop + Smart Auto-Empty Dock



#### **LiDAR & Gyro Dual Navi System**

Higher precision mapping and navigation

#### 70 Days without Emptying

Auto-empty with 4L large dust bag<sup>†</sup>

#### **Vacuum and Mop Combo**

Tackles sticky messes and kitchen grease













**Tapo RV30 Plus** 



#### Robot Vacuum



## Power/Clean

- Press once: Start/pause cleaning.
- Press and hold for 5 seconds: Turn on/off the robot vacuum.
- \*For the first use, slide the power switch from OFF to ON to turn on.

## (a) Dock

- Return to the dock to charge.
- Empty the bin when docked.

## Spot Cleaning/Child Lock

- Press once: Start spot cleaning.
- Press and hold for 5 seconds: Turn on/off the child lock.

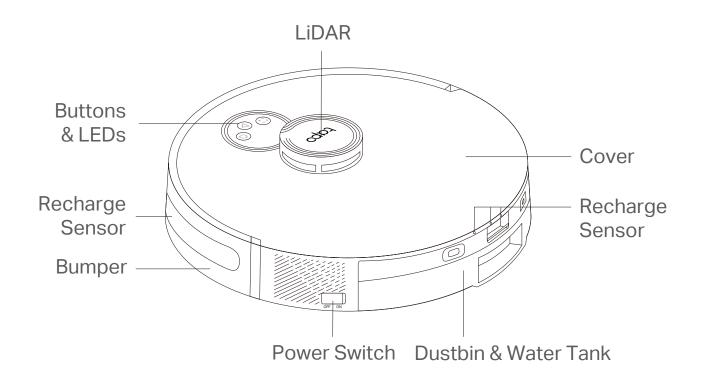
## (1) + (1) Combination Button

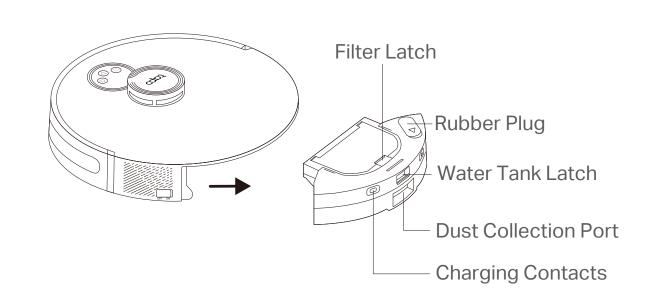
- Press and hold simultaneously for 5 seconds: Enter setup mode to configure network.
- Press and hold simultaneously for 10 seconds:
   Restore to factory default settings.

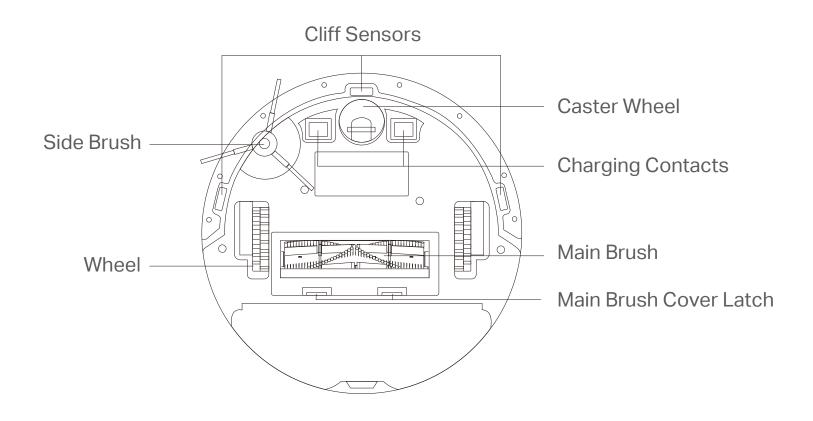
## ☐ LED

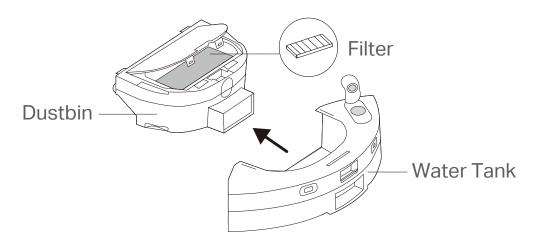
- Red: Battery level < 20%; Error
- Orange: Battery level between 20% and 80%
- Green: Battery level > 80%

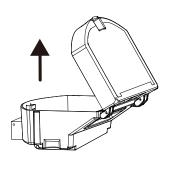
## Overview







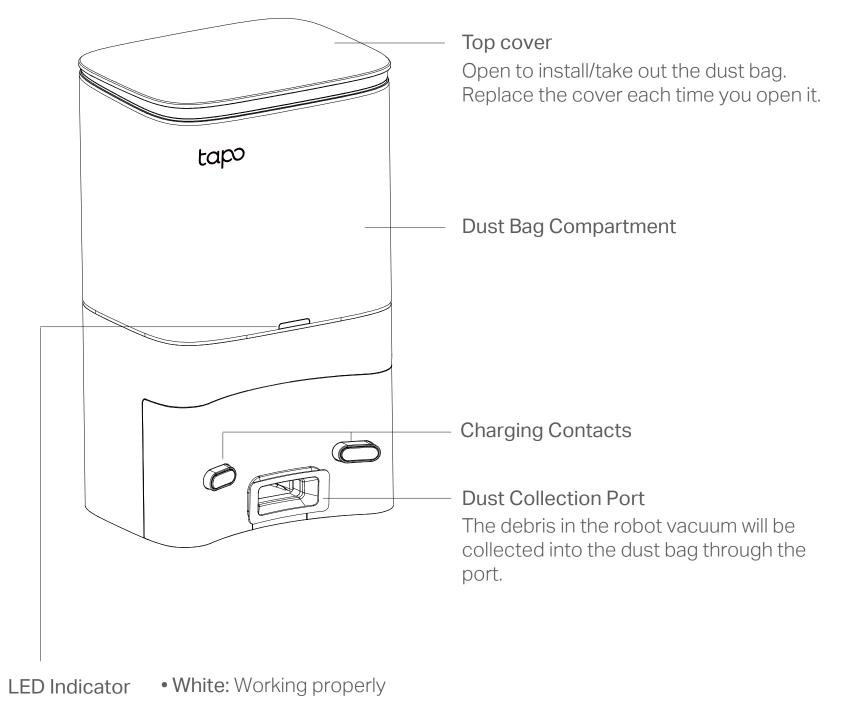


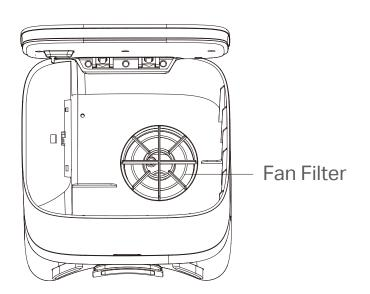


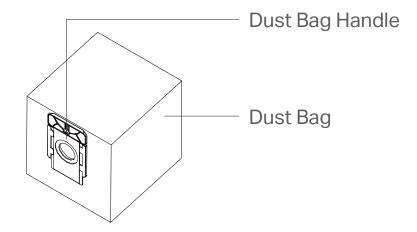
Open Dustbin

## Overview

## **Auto-Empty Dock**







• Off: Robot vacuum is connected to the dock; sleeping.

• Solid Red: Dust bag not installed; top cover not closed.

• Flashing Red: Error

# Highlights

## Up to 70 Days Hands-Free Cleaning

- No-Fuss Auto Empty
   Automatically empties its dustbin after cleaning to keep your hands free
- 4L Sealed Disposable Dust Bag
   Dust stays out of sight for up to 70 days and your hands stay clean<sup>†</sup>
- Empties without Residue
   The dock's strong 27000Pa suction power and shortened air duct help empty the dustbin within moments
- Reduces Untimely Noise Interference
   Auto-adjusts emptying duration and follows do-not-disturb schedules to avoid noisy interruptions



# Highlights



### 4200Pa Hyper Suction

With industry-leading suction power up to 4200Pa, the Tapo Robot Vacuum is designed for a deeper clean that sweeps away debris sandwiched between gaps and dust hidden in carpets, leaving nothing but a spotless floor.

#### 3-Hour Continuous Cleaning

5000 mAh energy-dense battery powers a long-lasting, fade-free suction.<sup>‡</sup>

#### **Auto-Boost for Your Carpets**

Automatically adjusts the suction power to the max mode when encountering carpets.



### High-Precision Dual Navi System

A LiDAR and Gyro dual navigation system serves as the brain and accurately maps out your home in minutes, avoids omissions and repeated cleaning, and even works well in the dark.

#### Multi-Floor Local-Stored Maps

Recognizes different floors faster and accurately with 3 local-stored maps.

#### **Anti-Drop Protection**

Multiple cliff sensors avoid falls down stairs and ledges.



#### Mops and Vacuums Simultaneously

Mopping is essential for houses with hard floors, which need regular polishing. RV30 Plus provides a large 300ml water tank to cover up to 200 m² / 2100 ft². Vacuuming and mopping in one trip turns your thankless chore time into me time.§

#### Wet Hard Surfaces, Dry Carpets

Set no-go zones or virtual walls via Tapo app to keep your carpets nice and dry.

#### 3-Level Electronic Mopping

Provides 3 water flows to suit different floor types with consistent and steady water pressure.

# Specifications

### Care and Maintenance

To maintain optimal performance, maintain the robot vacuum according to the following guidelines.

Part	Maintenance Frequency	Replacement Frequency*
Dustbin	Clean/wash as needed	/
Filter	Once a week	3-6 months
Main Brush	Every 2 weeks	6-12 months
Side Brush	Once a month	3-6 months
Dust Bag	Clean as needed	Replaced when it is full
Mop Cloth	After each use	2-3 months
Caster Wheel	Clean as needed	/
Main Wheels	Once a month	/
Sensors	Once a month	/
Charging Contacts	Once a month	

<sup>\*</sup>Replacement frequency may vary depending on the actual situation. Parts should be replaced if visible wear appears.

## Specifications

## Mapping & Navigation Features

- · Mapping/Path Planning: LiDAR + Gyroscope
- · High-Precision Map: Yes
- · Obstacle Avoidance: LiDAR
- · Barrier-Cross Height: 20 mm/0.79 in
- · Anti-Drop Protection : Yes

#### **Dock Features**

- · Auto Dust Collection: Yes
- · Suction Power of Auto-Empty Dock: 27000Pa
- · Dust Bag Capacity: 4 L

## Vacuuming Features

- · Max Suction Power: 4200Pa
- · Suction Level Adjustment: 4 levels
- · Dustbin Capacity: 350ml
- · Dustbin Detection: Yes
- · HEPA Filter: Yes
- · Carpet Boost: Yes, Electricity Recognition

### Mopping Features

- · Wet Mopping: Yes
- Mopping Type: Electric Water Flow Control
- · Water Level Adjustment: 3 levels
- · Water Tank Capacity: 300ml

### Battery

- · Battery Capacity: 5000 mAh
- · Recharge & Resume: Yes

### App Features

- · Real-Time Tracking: Yes
- · Multi-Floor Mapping: Yes
- · Scheduled Cleaning: Yes
- · Virtual Walls: Yes
- · No-Go Zones: Yes
- · Zone Cleaning: Yes

## Specifications

## Physical

· Product Dimensions:

Robot Vacuum:  $341 \times 341 \times 95 \text{ mm} (13.4 \times 13.4 \times 3.7 \text{ in})$ 

Auto-Empty Dock: 225.5 × 194 × 381.3 mm (8.9 × 7.6 × 15 in)

· Package Contents:

Robot Vacuum Cleaner ×1

Auto-Empty Dock ×1

Mop Cloth Mount ×1

Quick Installation Guide

Washable Mop Cloth ×2

4L Disposable Dust Bag ×2

Side Brush ×2

HEPA Filter ×2

Cleaning Brush ×1

#### Others

· Wireless Connection:

IEEE 802.11 b/g/n, 2.4 GHz band only;

Bluetooth 4.2 (only for onboarding)

· Rated Input Voltage: 220-240 VAC, 50Hz

Max Charging Power Consumption: 16.8W (DC16.8V 1A)

· Max Working Power Consumption:

Robot Vacuum: 40W

Auto-Empty Dock: 950W

· Works with Google Home: Yes

· Works with Amazon Alexa: Yes

<sup>†</sup>Based on internal testing. Actual emptying intervals are subject to change due to usage and environmental factors.

<sup>&</sup>lt;sup>‡</sup>Based on internal testing carried out by the manufacturer, using quiet vacuuming mode with a full battery. Actual results may vary according to the working status and home environment.

Based on internal testing carried out by the manufacturer, using low water flow with a full battery. Actual results may vary according to the home environment. It is recommended to mop with Tapo Robot Vacuum Foamless Hard-Surface Floor Cleaner.