

XV2-2X Wi-Fi 6 Access Point

802.11ax Dual-Radio 2x2 Access Point

QUICK LOOK:

- Dual radios, 2x2
- 2.5 GbE uplink port, RJ45
- 1.77 Gbps aggregate data rate
- Application policy control
- EasyPass with Microsoft Azure and Google G Suite integration



WI-FI 6 DESIGNED FOR MOBILE DEVICES AND IOT

The XV2-2X is a dual-radio Wi-Fi 6 access point (AP) designed to deliver next generation networks with edge services at a value-based price. Wi-Fi 6 technology delivers higher network speeds and enables more connected devices at higher packet quality. Wi-Fi 6 brings a deterministic model to the radio frequency (RF) layer where the AP controls the client connections, including when to sleep, when to wake and how to transmit and receive packets. The XV2-2X is fully backward compatible with existing Wi-Fi technology and enables a massive growth of low power, low-bitrate IoT devices to add infrastructure intelligence into any market.

XV2-2X comes with Limited Lifetime Warranty providing return and repair service on the access point from date of purchase until end of life of the product.



CLOUD AND ON-PREMISES MANAGEMENT

XV2-2X is advancing enterprise network convergence by integrating edge-intelligent access points, all managed seamlessly through ther versatile cnMaestroTM management system, which is accessible both trough cloud-based and on-premises solutions. To cater to the increasing need for advanced management and service capabilities, cambium provides two distinct tiers of cnMaestroTM:

©2023 Cambium Networks, Inc. 1 cambiumnetworks.com



Access Point Specifications

Note: Some features will be included on subsequent firmware releases.

FCC Ch 1–11, 36–48, 100–144, 149–165

ISED Ch 1–11, 36–48, 100–116, 149–165

ETSI Ch 1–13, 36–64, 100–140

ROW (Individual country limits may apply) Ch 1–14, 36–64, 100–144, 149–173

Radios 5 GHz 802.11 a/n/ac Wave 2/ax, 2x2

2.4 GHz 802.11 b/g/n/ax, 2x2

Wi-Fi 802.11 a/b/g/n/ac Wave 2/ax

SSID WPA3, WPA2 (CCMP, AES, 802.11i), WPA2 Security Enterprise (802.1x/EAP), WPA PSK (TKIP),

WEP, Open

Max PHY 5 GHz radio 1,201 Mbps Rate 2.4 GHz radio 573.5Mbps

Ports 1 x IEEE 10/100/1000/2500 Mbps

Auto sensing MDIX

1 x USB 2.0

Antenna 5 GHz 6 dBi, Omni

2.4 GHz 5 dBi, Omni

Max EIRP 5 GHz 31 dBm

2.4 GHz 29 dBm



Power	Max power 21W, 802.3at powered device 15.4W (802.3af) operation with reduced function settings Typical 11W (USB disabled)
Dimensions	195 mm x 195 mm x 41.4 mm (7.67 in x 7.67 in x 1.63 in)
Weight	800 g (1.76 lbs)
Security	Kensington lock slot
LEDs	Multi-color status LEDs
Ambient Operation Temperature	0°C to 50°C (32°F to 122°F)
Storage Temperature	-40°C to 70°C (-40°F to 158°F)
Humidity	95% RH non-condensing
MTBF	4,514,013 hours at 25°C ambient 1,314,841 hours at 50°C ambient
Mount Options	Wall or ceiling, T-bar with included locking bracket, ceiling tile plate
Certifications (Compliance)	Wi-Fi Alliance 802.11 a/b/g/n/ac/ax,FCC, IC, CE, EN 60601-1-2, EN 60950-1, IEC 62368-1 Safety, EN 60601-1-2 Medical, EN 61000-4-2/3/5 Immunity, EN 50121-1 Railway EMC, EN 50121-4 Railway Immunity, IEC 61373 Railway Shock & Vibration, UL 2043 Plenum, EN 62311 Human Safety/RF Exposure, WEEE & RoHS



Network Specifications

Note: Some features will be included on subsequent firmware releases.


Operational Modes	Standalone Cloud managed cnMaestro or VM
WLAN	512 clients, 32 SSIDs (16 SSIDs per radio) WPA3, WPA3 SAE, WPA3 Enterprise, WPA-TKIP, WPA2 AES, 802.1x, 802.11w PMF
Authentication Encryption	802.1x EAP-SIM/AKA, EAP-PEAP, EAP-TTLS, EAP-TLS MAC authentication to local database or external RADIUS
Scheduled WLAN	On/off by day, week, time of day
Guest Access	See "Captive Portal" section for additional details.
Data Limit	Client bitrate/time/throughput limit per SSID
Subscriber QoS	WMM
Fast Roaming	802.11r, OKC, cnMaestro assisted roam
Sticky Client	Enhanced roaming with thresholds
Mesh	Multi-hop, either band
Channel Selection	Multimodal channel selection with AutoChannel and AutoBand. Granular control of off-channel scan and channel

selection

RF Management	Multimodal RF optimization supporting AutoCell performed in the intelligent edge AP. Out-of-band RF spectrum analysis, radio self test network assurance, RF monitor with chn/noise/interference Data rate pruning and minimum data rates
Network	TCP connection log, NAT logging firewall, DHCP server, L2, L3 or DNS based access control, VLAN Pooling, RADIUS attribute VID VLAN per SSID per user
Band Steer Load Balance	Yes
Tunnel	L2TPv2, L2GRE, PPPoE
Network and RF Management Tools	Wired and wireles remote packet capture, ZapD performance tool, rogue AP detection
Services	NTP, Syslog, SNMP traps, DNS proxy, auto-off on WAN failure

Standards	
Wi-Fi Protocols	VHT MCS rates, 16/64/256/1024-QAM, 20/40/80 MHz
	TWT, Long OFDM Symbol, Transmit beamforming, Airtime Fairness, AMSDU, AMPDU, RIFS, STBC, LDPC, MIMO Power Save, MRC, BPSK, QPSK, CCK, DSSS, OFDM, OFDMA, UL/DL MU-MIMO
	IEEE 802.11 a/ac/ax/b/d/e/g/h/i/k/n/r/u/v

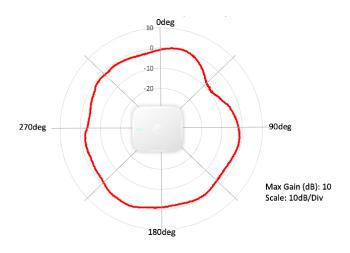




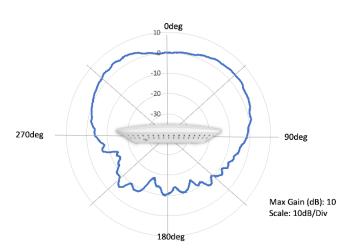


Antenna Patterns

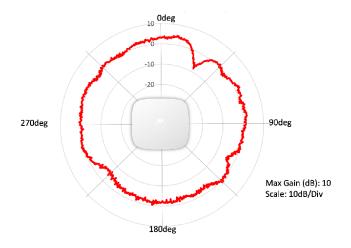
2.4 GHz Azimuth



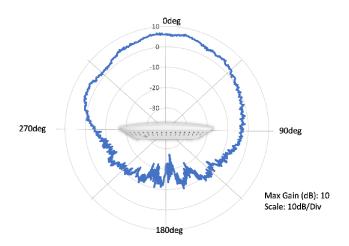
2.4 GHz Elevation



5 GHz Azimuth



5 GHz Elevation





Cambium Ordering	Information
Regulatory Model	XV2-2X
XV2-2X00A00-US	XV2-2X Dual-Radio Wi-Fi 6. Indoor (FCC) SDR 802.11ax 2x2, US
XV2-2X00A00-CA	XV2-2X Dual-Radio Wi-Fi 6. Indoor (IC) 802.11ax 2x2, CA
XV2-2X00A00-EU	XV2-2X Dual-Radio Wi-Fi 6. Indoor (ETSI) 802.11ax 2x2, EU
XV2-2X00A00-RW	XV2-2X Dual-Radio Wi-Fi 6. Indoor 802.11ax 2x2, RW
AX-E510RBKT-WW	Shock mount bracket
N000000L142A	PoE, 60W, 56V, 5GbE DC Injector, Indoor, Energy Level 6 Supply, accepts C5 connector
N000900L031A	AC line cord, US Type B, 720 mm, C5 connector
N000900L032A	AC line cord, EU Type F angled, 720 mm, C5 connector
N000900L033A	AC line cord, UK Type G angled, 720 mm, C5 connector
N000900L034A	AC line cord, BR Type N, 720 mm, C5 connector
N000900L011A	AC line cord, AU Type I, 720 mm, C5 connector
N000900L012A	AC line cord, IN Type D angled, 720 mm, C5 connector
N000900L013A	AC line cord, AR Type I, 720 mm, C5 connector
N000900L015A	AC line cord, CN Type I, 720 mm, C5 connector
N000900L048A	AC line cord, ZA Type M angled, 720 mm, C5 connector

cnMaestro X Ordering Information		
MSX-SUB-XV2-2-1	cnMaestro X for one XV2-2X AP. Creates one Device Tier3 slot. Includes Cambium Care Pro Support. 1 year subscription.	
MSX-SUB-XV2-2-3	cnMaestro X for one XV2-2X AP. Creates one Device Tier3 slot. Includes Cambium Care Pro Support. 3 year subscription.	
MSX-SUB-XV2-2-5	cnMaestro X for one XV2-2X AP. Creates one Device Tier3 slot. Includes Cambium Care Pro Support. 5 year subscription.	
MSX-SUB-XV2-2-8	cnMaestro X for one XV2-2X AP. Creates one Device Tier3 slot. Includes Cambium Care Pro Support. 8 year subscription.	

©2023 Cambium Networks, Inc. 6 cambiumnetworks.com



XMS and Cambium Care Ordering Information	
CCADV-SUP-XV2-2-1	Cambium Care Advanced, 1-year support for one XV2-2X Wi-Fi 6 AP. 24x7 TAC support, SW updates, and NBD advance replacement for HW
CCADV-SUP-XV2-2-3	Cambium Care Advanced, 3-year support for one XV2-2X Wi-Fi 6 AP. 24x7 TAC support, SW updates, and NBD advance replacement for HW
CCADV-SUP-XV2-2-5	Cambium Care Advanced, 5-year support for one XV2-2X Wi-Fi 6 AP. 24x7 TAC support, SW updates, and NBD advance replacement for HW
CCPRO-SUP-XV2-2-1	Cambium Care Pro, 1-year support for one XV2-2X Wi-Fi 6 AP. 24x7 TAC support and SW updates
CCPRO-SUP-XV2-2-3	Cambium Care Pro, 3-year support for one XV2-2X Wi-Fi 6 AP. 24x7 TAC support and SW updates
CCPRO-SUP-XV2-2-5	Cambium Care Pro, 5-year support for one XV2-2X Wi-Fi 6 AP. 24x7 TAC support and SW updates

LIMITED WARRANTY

Cambium Networks XV2-2X Wi-Fi 6 Access Point includes a limited lifetime hardware warranty for a period of 5 years after end of sale.

ABOUT CAMBIUM NETWORKS

Cambium Networks empowers millions of people with wireless connectivity worldwide. Its wireless portfolio is used by commercial and government network operators as well as broadband service providers to connect people, places and things. With a single network architecture spanning fixed wireless and Wi-Fi, Cambium Networks enables operators to achieve maximum performance with minimal spectrum. End-to-end cloud management transforms networks into dynamic environments that evolve to meet changing needs with minimal physical human intervention. Cambium Networks empowers a growing ecosystem of partners who design and deliver gigabit wireless solutions that just work.

cambiumnetworks.com